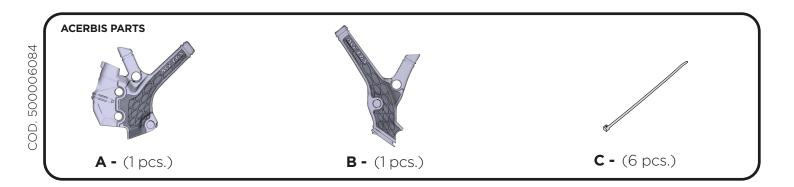

## X-GRIP FRAME GUARD YAMAHA YZ 65

PARATFI AIO X-GRIP YAMAHA Y7 65








## 1. Right side: place the Acerbis X-GRIP and fix it the zip ties (C) included in the kit.

1. Lato destro: posizionare X-GRIP Acerbis e fissarlo con le fascette (C) in dotazione.



## 2. Left side: place the Acerbis X-GRIP and fix it the zip ties (C) included in the

2. Lato sinistro: posizionare X-GRIP Acerbis e fissarlo con le fascette (C) in dotazione.

## **WARNING!**

Use at your own risk. Check the security of your device before you ride. Be sure that you follow the instructions installing the Acerbis products. Do not ride if there is missing or damaged hardware. If this is the case, take the item immediately back to your dealer. Make sure the throttle and other controls are free every time you ride. Lack of attention to instruction and warning could lead to interference with the controls, loss of control, and an accidents. Acerbis recommends that installation must be done by a licensed mechanic and that only Acerbis is original parts are used during fitting. Acerbis makes no guarantees or representations, express or implied, regarding the fitness of its products for any particular purpose. Acerbis makes no guarantees or representations, express or implied, regarding the extent to which its product protect individuals or property from injury or death or damage.